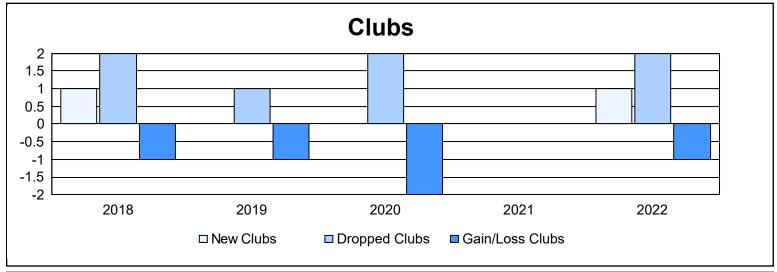
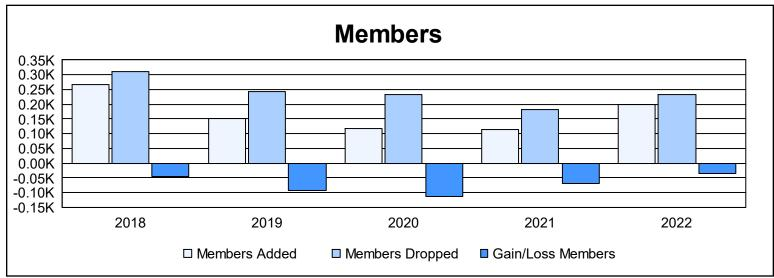
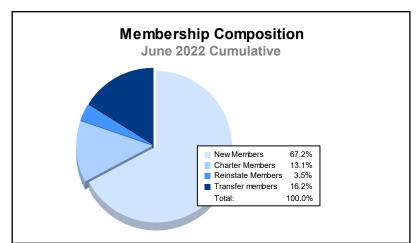
District 19 C

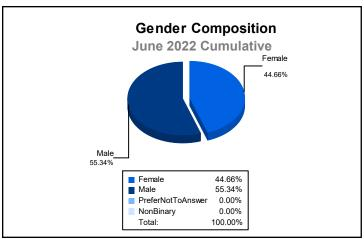
As of June 2022 Cumulative

| Year | New Clubs | Dropped Clubs | Gain/ Loss Clubs | New Members | Charter Members | Reinstate Members | Transfer Members | Total Member Added | Total Members Dropped | Gain/ Loss Members |
|-----------|--------------|------------------|------------------------|----------------|--------------------|----------------------|---------------------|--------------------------|-----------------------------|--------------------------|
| 2017-2018 | 1 | 2 | -1 | 190 | 35 | 6 | 35 | 266 | 312 | -46 |
| 2018-2019 | 0 | 1 | -1 | 128 | 1 | 11 | 11 | 151 | 244 | -93 |
| 2019-2020 | 0 | 2 | -2 | 87 | 5 | 7 | 20 | 119 | 232 | -113 |
| 2020-2021 | 0 | 0 | 0 | 79 | 1 | 18 | 15 | 113 | 181 | -68 |
| 2021-2022 | 1 | 2 | -1 | 133 | 26 | 7 | 32 | 198 | 233 | -35 |
| Average | 0 | 1 | -1 | 123 | 14 | 10 | 23 | 169 | 240 | -71 |









MBR0065 Page 2 of 2 9/12/2022 2:34:08PM